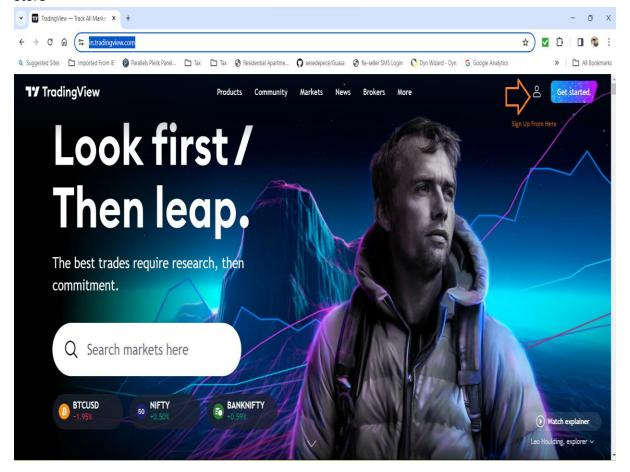
Optioncalls VWIMA Advance Direction Indicator

- 1. Customization Options: Traders can fine-tune the indicator by adjusting various settings, such as the "Length" of calculations and color preferences for visual elements.
- 2.Complex Mathematical Calculations: The heart of the script involves complex mathematical calculations. It uses VWMA stands for "Volume Weighted Moving Average." It is a technical analysis indicator used in financial markets, particularly in stock and futures trading, to assess the average price of an asset over a specified period, with each data point weighted by its trading volume. VWMA is similar to a traditional moving average, but it takes trading volume into account, giving more weight to periods with higher trading activity. and other math functions to generate trend-related values from historical price data.
- 3.Data Preparation: Before calculations, the script prepares data structures to store values and lines to visualize trends. It also checks if a certain calculation mode is turned on or off.

How To Install Indicator On Trading View Chart After Payment :-

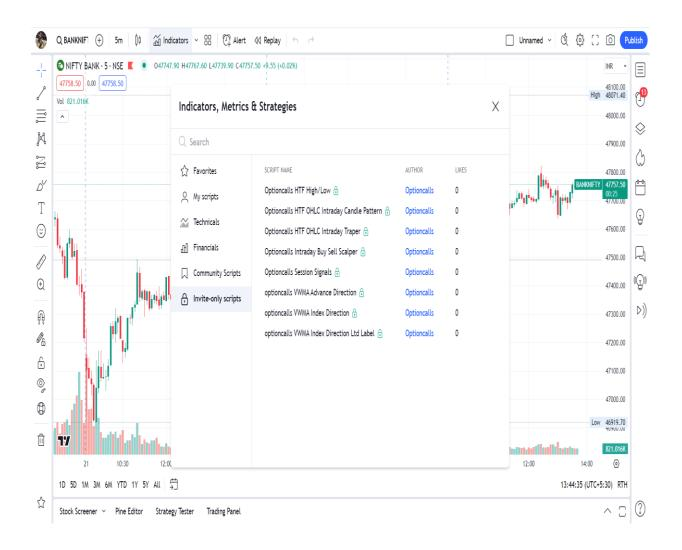
Stage 1. Open Account With Trading View https://in.tradingview.com or Download App From Play Store



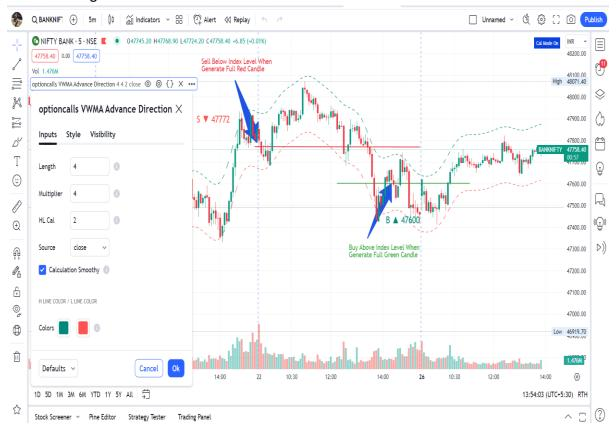
Go To Chart Click On Indicators

Go To Invite - only - scripts

Select Your Activated Indicators



Custom Setting



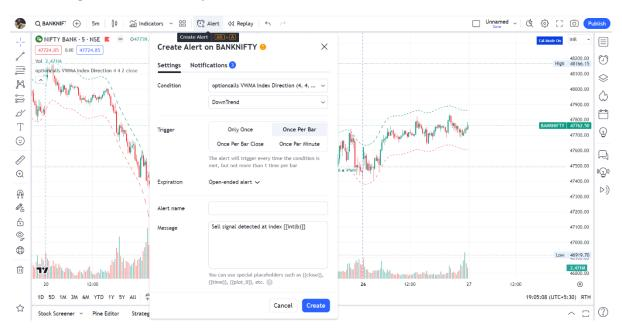
Buying Rule :- When Generate B Signal With Index Level Means Above Index Level When Generate Complete Green Candle then Enter In Trade

Selling Rule :- When Generate S Signal With Index Level Means Below Index Level When Generate Complete Red Candle then Enter In Trade

Select You Prefer Time Frame :-



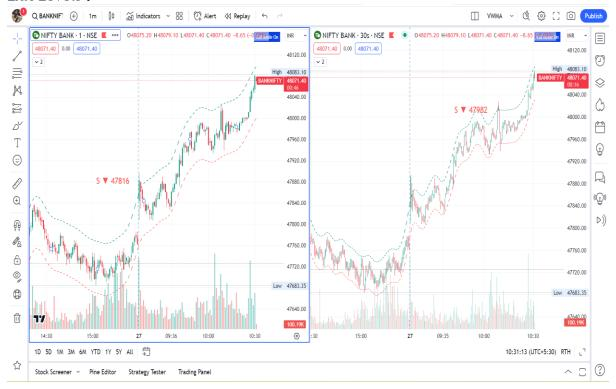
Alert Setting :- Once Per Bar Only



NB:- Alerts & Webhook Functions Will Be Accessible As Per Your Trading View Account Plan.

Alerts are used for manual trading as well as algo trading with webhook

For Capture Better opportunity Set Chart In Twin Time Frame So You Get Current Entry Exit Levels:-



Disclaimer:-

No Any Indicator Or Bot is 100 % Correct Please Test Indicator Before You Take Trade , Indicator Test Done On Historical Calculation. This Indicator Doesn't Guarantee Profitable Trades ,Trading Is An Technique And Indicator Provide Visual Technical Analysis Help ,Profit & Loss Responsibilities 100 % Depends on Users